RESEARCH ARTICLE

Open Access



Morbidity, mortality and missed appointments in healthcare: a national retrospective data linkage study

Ross McQueenie^{1*}, David A. Ellis², Alex McConnachie³, Philip Wilson⁴ and Andrea E. Williamson¹

Abstract

Background: Recently, studies have examined the underlying patient and practice factors for missed appointments, but less is known about the impact on patient health. People with one or more long-term conditions who fail to attend appointments may be at risk of premature death. This is the first study to examine the effect of missed primary healthcare appointments on all-cause mortality in those with long-term mental and physical health conditions.

Methods: We used a large, nationwide retrospective cohort (n = 824,374) extracted from routinely collected general practice data across Scotland over a 3-year period from September 2013 until September 2016. This data encompasses appointment history for approximately 15% of the Scottish population, and was linked to Scottish deaths records for patients who had died within a 16-month follow-up period. We generated appointment attendance history, number of long-term conditions and prescriptions data for patients. These factors were used in negative binomial and Cox's proportional hazards modelling to examine the risk of missing appointments and all-cause mortality.

Results: Patients with a greater number of long-term conditions had an increased risk of missing general practice appointments despite controlling for number of appointments made, particularly among patients with mental health conditions. These patients were at significantly greater risk of all-cause mortality, and showed a dose-based response with increasing number of missed appointments. Patients with long-term mental health conditions who missed more than two appointments per year had a greater than 8-fold increase in risk of all-cause mortality compared with those who missed no appointments. These patients died prematurely, commonly from non-natural external factors such as suicide.

Conclusions: Missed appointments represent a significant risk marker for all-cause mortality, particularly in patients with mental health conditions. For these patients, existing primary healthcare appointment systems are ineffective. Future interventions should be developed with a particular focus on increasing attendance by these patients.

Keywords: Missed appointments, primary care, health utilisation, health promotion, health inequalities, social vulnerability, administrative data, long-term conditions, morbidity, mortality

Background

Healthcare systems should manage and treat chronic, long-term conditions (LTCs) effectively. However, while traditional models of care focus on the treatment of individual conditions, multimorbidity – the presence of two or more LTCs [1] – is increasing in prevalence [2, 3]. Greater numbers of LTCs are associated with deprivation

* Correspondence: ross.mcqueenie@glasgow.ac.uk

[4], older age [5], high mortality [6] and depression [7]. High levels of multimorbidity are also correlated with increased treatment burden [8], and repeated attendance at primary healthcare appointments is required to avoid adverse outcomes in conditions such as diabetes [9]. We recently described an association between demographic risk factors and a pattern of repeated missed primary care appointments [10], which raises the question of whether repeatedly missed appointments are associated with greater numbers of LTCs, potentially further increasing the overall burden of disease as well as socioeconomic health



© The Author(s). 2019 **Open Access** This article is distributed under the terms of the Creative Commons Attribution 4.0 International License (http://creativecommons.org/licenses/by/4.0/), which permits unrestricted use, distribution, and reproduction in any medium, provided you give appropriate credit to the original author(s) and the source, provide a link to the Creative Commons license, and indicate if changes were made. The Creative Commons Public Domain Dedication waiver (http://creativecommons.org/publicdomain/zero/1.0/) applies to the data made available in this article, unless otherwise stated.

¹General Practice and Primary Care, School of Medicine, Dentistry and Nursing, MVLS, University of Glasgow, Glasgow G12 9LX, UK Full list of author information is available at the end of the article

inequalities. Missed appointments may thus represent one aspect of unmet health needs, yet there has been no prior published research in this area.

Herein, we used a large Scottish primary healthcare appointment dataset to quantify the association between number of LTCs contributing to multimorbidity – both physical and mental health related – and the risk of missing general practice appointments. We also used data linkage with the Scottish death registry to quantify the risk of all-cause mortality and describe the causes of death in patients who miss multiple appointments, allowing, for the first time, a quantitative examination of the association of missed appointment patterns (as a proxy for unmet medical need) with adverse outcomes.

Methods

Study design

National Health Service (NHS) general practices provide healthcare for most of the UK population. Patients are registered at a single practice, and are able to schedule appointments at their own discretion. Because practices generally control access into treatment services in the UK health system and hold data on almost all health service encounters, they allow the examination of the association between appointment attendance patterns and LTCs.

Routinely collected NHS data from general practices across Scotland between September 5, 2013, and September 5, 2016, were extracted with agreement from participating practices. Recruitment methods and the characteristics of the practices are described in a previous protocol paper [11]. Overall, 136 practices from 11 Scottish health boards took part, resulting in a cohort of 11,490,537 separate appointments from 824,374 patients.

Letters of comfort were issued by the West of Scotland NHS Ethics Committee and the University of Glasgow College of Medical, Veterinary & Life Sciences Ethics Committee, confirming that the full study did not need NHS ethics permission. Public Benefit and Privacy Panel approval was granted by NHS Information Services Scotland in December 2016. Data were aggregated where necessary to ensure individual patient privacy.

Due to the sensitive nature of NHS administrative data, the datasets generated or analysed during the present study will not be made publicly available. Data have been made available only to the research team under controlled access and strictly for the purposes of this research study. These data were stored in an NHS Safe Haven – a platform allowing researchers to analyse confidential patient data securely. Summary data, at the level of disclosure-checked output from the National Safe Haven, and coding can be obtained from the corresponding author on reasonable request. Categories of variables used in this paper are given in Additional file 1.

Outcomes

Our primary analysis assessed whether patients with higher numbers of LTCs missed more general practice appointments. A secondary analysis considered whether patients who missed multiple appointments were at a higher risk of all-cause mortality.

Data analysis

Patient and practice level data used in this study were prepared as described previously [10]. Briefly, patients were categorised into attendance categories averaged over the 3-year study period from September 5, 2013, until September 5, 2016, as follows: zero missed appointments (zero group); low number of missed appointments, < 1 per year (low group); medium number of missed appointments, 1–2 per year (medium group); and high number of missed appointments, > 2 per year (high group).

LTC data were derived from patients' primary care Read codes and included both priority 1 and priority 3 codes [12]. LTC counts were calculated using the 43 LTCs as described by Barnett et al. [4], with refinement of codes included in addiction/mental health categories. These represent the LTCs with prevalence above 0.1% in the UK population. Prescription data were used when available to allocate LTCs to a patient if Read codes were not adequately recorded [4]. LTCs were further categorised as related to mental or physical health, using the approach adopted by Barnett et al. [4].

We used a negative binomial model to examine risk of missing appointments, controlling for both patient-based factors – age, sex, socioeconomic status and distance – and practice level factors, including average interval between booking and appointment (appointment delay), average appointment time per patient, average total number of appointments offered to each patient over 3 years, practice rurality and mean practice socioeconomic status. This model controlled for number of appointments made by including it as an offset.

Similarly, we used Cox's proportional hazards controlling for these factors to examine all-cause mortality as an outcome. All-cause premature mortality was evaluated by linking patient community health index numbers – a unique identifier for each patient – from our initial dataset to Scottish death records databases using the follow-up period between September 6, 2016, and December 31, 2017. These identifiable community health index numbers were then anonymised by Albasoft, an NHS trusted third party used for data extraction on this project, before upload to the Safe Haven.

Results

Patient demographic factors

Using our retrospective cohort of general practice data across Scotland, we established a dataset containing 11,490,537 separate consultations (n = 824,374 patients) for analysis. Table 1 reports patient demographic factors for none, one to three, and four or more LTCs. Overall, 59.0% of participants had one or more LTCs, with 13.3% reporting four or more. However, only 7.0% of those in the 'zero' group had four or more LTCs, whilst in the 'high' group, 40.1% of participants had four or more. Furthermore, high levels of LTCs were associated with deprivation, wherein 64.3% of those in the most deprived quantile had one or more LTC, compared to 51.1% of those in the most affluent quantile.

LTCs and risk of missing appointments

We next examined the relationship between risk of missing appointments and number of LTCs. Relative risks of missing appointments based on LTC groups are shown in Fig. 1a. Compared with the reference group of patients with LTC scores of zero (relative risk ratio (RRR) 1.00) in this model, patients with one to three LTCs were approximately 30% more at risk of missing appointments (RRR 1.29, 95% CI 1.28–1.31) and patients with four or more LTCs were 70% more at risk of missing appointments (RRR 1.70, 95% CI 1.68–1.72). All models are proportioned to the total number of appointments made per patient, ensuring that any increase in the total number of appointments made does not account for an increased risk of missing appointments.

To examine whether patients who have multiple appointments in a short timeframe are likely to miss appointments, we studied whether patients who missed an appointment had another within 30 days of that appointment (Additional file 2). Surprisingly, patients in the 'high' group had a lower number of appointments within 30 days of a missed appointment (5.7%) than the 'low' group (21.6%).

Physical and mental health-reated LTCs

To provide further information on the type of LTC that increases the risk of missing appointments, we categorised LTCs into physical or mental health-related LTCs and examined the RRR for missed appointments for these types of LTCs alone. Physical health LTCs (Fig. 1b) were associated with a modest increased risk of missing appointments, with patients with one to three physical morbidities being 16% more likely to miss appointments (RRR 1.16, 95% CI 1.15-1.17) and those with four or more being approximately 38% more at risk of missing appointments (RRR 1.38, 95% CI 1.37–1.41). Mental health-related LTCs (Fig. 1c) represented a greater risk of missed appointments, with those with one to three mental morbidities being 30% more at risk of missing appointments (RRR 1.30, 95% CI 1.29-31), and those with four or more mental LTCs representing a greater than 2-fold adjusted increase in likelihood of missed appointments (RRR 2.05, 95% CI 1.95–2.16).

Next, we examined subtypes of mental health-related LTCs and their contribution towards missed appointments (Additional file 3). Both problem alcohol (22.2%) and psychoactive substance misuse (27.4%) contained a high proportion of patients who missed two or more appointments per year. Other mental health-related LTCs (depression, anxiety, dementia, schizophrenia and anorexia bulimia) appeared to have a smaller proportion of patients in the 'high' group, with only 14.1% missing two or more appointments per year. Patients with both alcohol misuse and other mental health-related LTCs showed a modest increase in proportion of patients in the 'high' group (25.4%), with a similar increase reported for those with both psychoactive substance misuse and other mental health-related LTCs (30.0%). The proportion of patients in the 'high' group appeared to be greatest in patients who suffered from both problem alcohol and psychoactive substance misuse (32.1%).

All-cause mortality in missed appointments

Using data linkage, we examined all-cause mortality in missed appointment groups. Figure 2 shows a cumulative incidence Kaplan-Meier plot containing proportions of deaths in the 'zero', 'low', 'medium' and 'high' groups, highlighting a clear trend toward an increased proportion of deaths in the 'low', 'medium' and 'high' groups compared with the 'zero' group. To further quantify the association, we performed Cox's proportional hazards analysis to find the risk of all-cause mortality in each of the missed appointment groups using zero missed appointments as a reference (Fig. 3). This analysis controlled for number of LTCs, age, sex, socioeconomic status, distance to practice and practice-based factors (average appointment delay, average appointment duration, average appointments offered to each patient over 3 years, rurality and mean practice socioeconomic status). There was a dose-related increased risk of all mortality outcomes, with a greater than 50% increase in the 'low' group (hazard ratio (HR) 1.55, 95% CI 1.47-1.63), an over 2-fold increase in the 'medium' group (HR 2.17, 95% CI 2.04-2.30), and an approximately 3-fold increase in the 'high' group (HR 3.11, 95% CI 2.94–3.30).

To interpret the differing effects of physical and mental health on all-cause mortality, we examined all-cause mortality outcomes on groups of patients who had only physical health-related LTCs and those who had only mental health-related LTCs (Fig. 4a). This showed a dose-related effect for any physical or mental health-related LTC, with a stepwise increase in all-cause mortality for the 'low' (HR 1.55, 95% CI 1.47–1.63), 'medium' (HR 2.04, 95% CI 2.17–2.30) and 'high' (HR 3.11, 95% CI 2.91–3.30) groupings. Patients with

Page 4	4 of 9
--------	--------

Table 1 Patient demographic factors for categories of long-term conditions (LTCs). Missed appointment category was defined as	
average annual rate of missed appointments over a 3-year period, as follows: zero, 0; low, < 1; medium, 1–2; high, > 2	

	No LTCs n = 338,372	One to three LTC $n = 375,893$	Four plus LTC n = 109,579	Overall n = 824,374
	(41.1%)	(45.7%)	(13.3%)	
	category; missing values $n = 0$			
Zero	226,190	182,682	30,720	439,592
	51.5%	41.6%	7%	100%
Low	84,556	111,928	31,881	228,365
	37%	49%	14%	100%
Medium	22,157	51,569	23,351	97,077
	22.8%	53.1%	24.1%	100%
High	5819	29,714	23,807	59,340
	9.8%	50.1%	40.1%	100%
Age; missing values r	n = 6650 (0.8%)			
0–15	100,880	25,910	22	134,732
	80.8%	19.2%	0%	100%
16–30	95,785	70,320	2686	168,791
	56.7%	41.7%	1.6%	100%
31–45	70,040	89,731	10,622	170,393
	41.1%	52.7%	6.2%	100%
46–60	41,401	103,869	26,330	171,600
	24.1%	60.5%	15.3%	100%
61–75	13,701	65,359	38,507	117,567
	11.7%	55.6%	32.8%	100%
76–90	2225	18,987	28,070	49,282
	4.5%	38.5%	57%	100%
90 plus	201	1637	3521	5359
	3.8%	30.5%	65.7%	100%
Sex; missing values <i>n</i>	= 0			
Male	169,052	168,677	45,729	45,729
	44.1%	44%	11.9%	11.9%
Female	169,670	207,216	64,030	440,916
	38.5%	47%	14.5%	100%
Scottish Index of Mul	ltiple Deprivation; missing values r	n = 19,082 (2.3%)		
1	30,755	41,730	13,571	86,056
	35.7%	48.5%	15.8%	100%
2	26,708	35,288	11,924	73,920
	36.1%	47.7%	16.1%	100%
3	28,575	35,732	12,050	76,357
	37.4%	46.8%	15.8%	100%
4	28,106	34,003	11,257	73,366
	38.3%	46.3%	15.3%	100%
5	30,064	34,634	11,002	75,700
	39.7%	45.8%	14.5%	100%
6	34,264	36,724	10,075	81,063
	42.3%	45.3%	12.4%	100%
7	36,838	40,844	11,601	89,283
	41.3%	45.7%	13%	100%
8	33,476	34,293	8882	76,651
	43.7%	44.7%	11.6%	100%
9	32,405	34,089	8854	75,348
	43%	45.2%	11.8%	100%
10	47,717	40,745	9086	97,548
	48.9%	41.8%	9.3%	100%

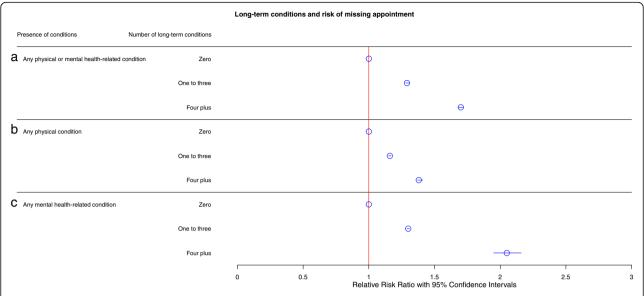
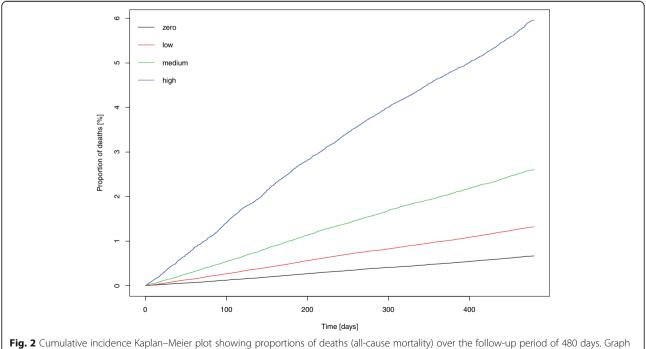
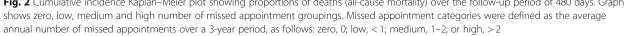


Fig. 1 a Fully adjusted negative binomial modelling of risk of missing appointments for no, one to two, and four plus long-term conditions. Model controlled for age, sex, socioeconomic status (SIMD), distance between home and the practice, appointment delay, mean appointment time per patient, number of appointments per patient, rurality index, and mean practice socioeconomic status. The model is also offset for the number of appointments made. Circles represent relative risk ratios (RRRs) with 95% confidence intervals. **b** Fully adjusted negative binomial modelling of risk of missing appointment for physical health-related long-term conditions. Model controlled for age, sex, socioeconomic status, distance between home and the practice, appointment delay, mean appointment time per patient, number of appointments per patient, rurality index, mean appointment time per patient, number of appointments per patient, rurality index, mean practice socioeconomic status, and number of mental health-related long-term conditions. **c** Fully adjusted negative binomial modelling of risk of missing appointment for mental health-related long-term conditions. Model controlled for age, sex, socioeconomic status, distance between home and the practice, appointment time per patient, number of appointments per patient, rurality index, mean appointment for mental health-related long-term conditions. Model controlled for age, sex, socioeconomic status, distance between home and the practice, appointment delay, mean appointment time per patient, number of appointments per patient, rurality index, mean practice socioeconomic status, distance between home and the practice, appointment delay, mean appointment time per patient, number of appointments per patient, rurality index, mean practice socioeconomic status and number of physical long-term conditions. All models are also offset for the number of appointments made. Circles represent RRRs with 95% confidence intervals





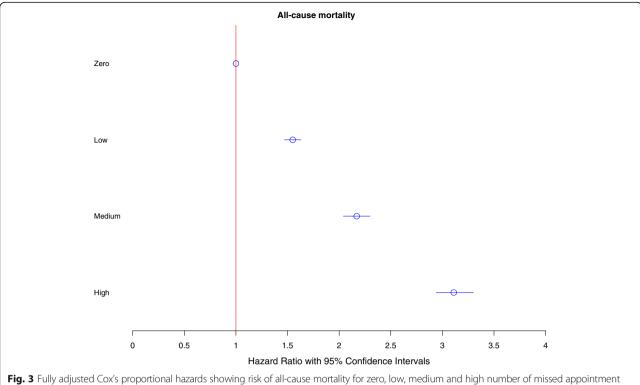


Fig. 3 Fully adjusted Cox's proportional hazards showing risk of all-cause mortality for zero, low, medium and high number of missed appointment groupings. Model controlled for age, sex, socioeconomic status (SIMD), distance between home and the practice, appointment delay, mean appointment time per patient, number of appointments per patient, rurality index, mean practice socioeconomic status and number of long-term conditions. Missed appointment categories were defined as the average annual number of missed appointments over a 3-year period, as follows: zero, 0; low, < 1; medium, 1–2; or high, > 2. Graph shows hazard ratios (HRs) with 95% confidence intervals

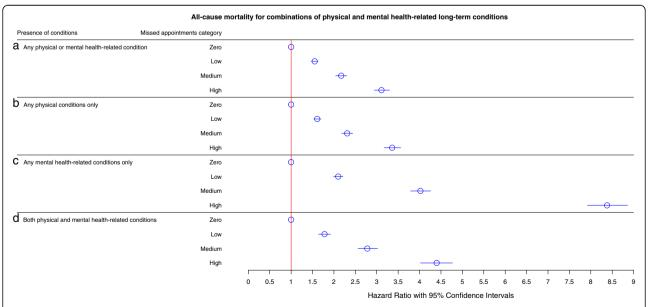


Fig. 4 Fully adjusted Cox's proportional hazards showing risk of all-cause mortality for zero, low, medium and high missed appointments groupings in (**a**) patients with any physical or mental health long-term conditions, (**b**) patients with any physical conditions only, (**c**) patients with mental health conditions only, and (**d**) patients with both physical and mental health conditions. Model controlled for age, sex, socioeconomic status (SIMD), distance between home and the practice, appointment delay, mean appointment time per patient, number of appointments per patient, rurality index, mean practice socioeconomic status, and number of long-term conditions. Missed appointment categories were defined as the average annual number of missed appointments over a 3-year period, as follows: zero, 0; low, < 1; medium, 1–2; or high, > 2. Graph shows hazard ratios (HRs) with 95% confidence intervals

physical health-related LTCs (Fig. 4b) showed similar patterns (low: HR 1.53, 95% CI 1.61-1.70; medium: HR 2.31, 95% CI 2.18-2.44; high: HR 3.36, 95% CI 3.17-3.56), likely due to the increased predominance of physical over mental health-related LTCs. The effects were more pronounced for mental health-related LTCs (Fig. 4c), with the 'low' group showing greater than double all-cause mortality (HR 2.10, 95% CI 1.99-2.21), the 'medium' group showing an over 4-fold increase (HR 4.02, 95% CI 3.79-4.25), and the 'high' group showing an over 8-fold increase (HR 8.37, 95% CI 7.91-8.87). This effect was less marked in patients with both mental and physical health-related LTCs (Fig. 4d), wherein the 'low' group showed an approximately 80% increased risk of all-cause mortality (HR 1.78, 95% CI 1.64-1.92), the 'medium' group showed an over 2.5-fold increase (HR 2.78, 95% CI 2.56-3.02) and the 'high' group showed an over 4-fold increase (HR 4.40, 95% CI 4.02-4.77).

Causes and age at death in LTC groups

After examining the differential effect of physical or mental health-related LTCs and missed appointments on all-cause mortality, we next examined mean age at death and the most common primary causes of death in patients with no, mental only, physical only, or both mental and physical health-related LTCs (Table 2). The lowest mean age at death (49.3 years old) was in the 'high' group of patients with mental health-related LTCs alone. Conversely, patients in the 'high' group with physical health LTCs alone were, on average, approximately 80 years old at the time of death. Whilst patients experiencing either physical alone or physical and mental health-related LTCs lived to between 75 and 79 years old on average, those who died in the follow-up period with mental but no physical health-related LTCs lived to between 49 and 68 years old on average. The most common primary causes of death differed between groups,

Table 2 Number of deaths, mean age at death and common primary causes of death for groups with no long-term conditions, only mental health-related long-term conditions, only physical long-term conditions, and both physical and mental health-related long-term conditions

	No long-term conditions		
Missed appointment category	Number of deaths (% of group dead)	Mean age at death (SD)	Most common primary causes of death (%)
Zero	262 (0.1%)	68.06 (21.09)	l219 (8.4), C349 (5.7), R99 (5.7)
Low	119 (0.1%)	64.38 (21.78)	R99 (10), G309 (9.2), I259 (5)
Medium	41 (0.2%)	62.56 (23.08)	C349 (9.8), R99 (9.8), C221 (7.3)
High	24 (0.4%)	56.79 (27.14)	R99 (25), F019 (8.3), N40 (8.3)
	Only mental health-related long-term co	onditions	
Missed appointment category	Number of deaths (% of group dead)	Mean age at death (SD)	Most common primary causes of death
Zero	69 (0.2%)	55.72 (20)	R99 (11.6), X70 (10.1), I219 (8.7)
Low	83 (0.4%)	54.68 (18.79)	R99 (21.6), X70 (12), I219 (6)
Medium	58 (0.6%)	53.1 (20.18)	R99 (19), X42 (6.9), Y14 (6.9)
High	53 (1.7%)	49.3 (20)	R99 (32), G309 (9.4), Y14 (5.6)
	Only physical long-term conditions		
Missed appointment category	Number of deaths (% of group dead)	Mean age at death (SD)	Most common primary causes of death
Zero	1399 (0.1%)	77.12 (12.34)	C349 (8.3), I219 (7.3), I259 (3.2)
Low	1361 (1.9%)	77.46 (13.36)	l219 (7.3), C349 (6), l259 (4.2)
Medium	1025 (3.2%)	78.93 (12.54)	C349 (8.1), I219 (6.4), I259 (4.6)
High	1241 (6.6%)	79.97 (13.27)	C349 (6.1), I219 (5.8), I259 (4.2)
	Both physical and mental health-related	l long-term conditions	
Missed appointment category	Number of deaths (% of group dead)	Mean age at death (SD)	Most common primary causes of death
Zero	1193 (2.0%)	76.65 (13.53)	G309 (7.5), F03 (6.9), I219 (6.2)
Low	1432 (2.9%)	76.56 (13.59)	G309 (6.7), F03 (6.2), I219 (5.5)
Medium	1372 (4.2%)	75.01 (14.93)	G309 (6), F019 (5.8), I219 (5.3)
High	2114 (7.0%)	76.19 (15.29)	F019 (7.9), G309 (6.4), F03 (5.9)

Key: *1219* Acute myocardial infarction, unspecified; *C349* Malignant neoplasm of unspecified part of bronchus or lung; *R99* Ill-defined and unknown cause of mortality; *G309* Alzheimer's disease, unspecified; *1259* Chronic ischemic heart disease, unspecified; *C221* Intrahepatic bile duct carcinoma; *F019* Vascular dementia, unspecified; *N40* Benign prostatic hyperplasia; *X70* Intentional self-harm by hanging, strangulation and suffocation; *X42* Accidental poisoning by and exposure to narcotics and psychodysleptics [hallucinogens], not elsewhere classified; *Y14* Poisoning by and exposure to other and unspecified drugs, medicaments and biological substances, undetermined intent; *F03* Unspecified dementia, *SD* standard deviation

wherein those for patients with physical health-related LTCs alone were lung malignancy and ischaemic heart disease, and patients with both physical and mental health-related LTCs most commonly died with dementia or ischemic heart disease. In contrast, patients with mental health-related LTCs alone frequently had primary causes of death recorded as intentional self-harm by hanging, strangulation and suffocation, poisoning/overdoses, or an ill-defined or unknown cause of mortality (R99). Notably, patients with mental health-related LTCs alone are the only group that had the primary cause of death listed within the 'external causes' classification of ICD-10 codes in a very substantial proportion of cases [13].

Discussion

We have described a strong association between the burden of multimorbidity and the likelihood of missing primary care appointments in a large, broadly representative sample of Scottish general practices. In the group of patients missing two or more appointments per year, almost half (46%) had one or more LTCs, while 17% had four or more. Furthermore, patients with four or more LTCs were more than twice as likely to miss appointments as those with none, even after controlling for multiple patient and practice factors. Those least likely to attend were patients with mental health-related LTCs.

Repeated missed appointments were also associated with substantially increased premature all-cause mortality rates, particularly amongst those with mental health-related LTCs. Among patients with physical health-related LTCs alone, those missing two or more appointments per year had a 3-fold increase in all-cause mortality compared to those who missed no appointments. For those with only mental health-related LTCs, the corresponding increase was more than 8-fold. A significant proportion of patients with alcohol or substance misuse appeared to serially miss appointments, with approximately one-quarter of each failing to attend two or more appointments per year, and approximately one-third of those with both failing to attend two or more appointments per year.

Unsurprisingly, among those with no recorded physical health LTCs, deaths occurred, on average, at younger ages than among those with physical health LTCs, but the age at death was lower with each escalating category of frequency of missed appointments; deceased patients with only mental health-related LTCs who missed two or more appointments per year died on average at age 49.

There are some limitations to this study. We were unable to establish the cause of each missed appointment directly. Some missed appointments, for example, may have resulted from patients being too sick to leave home. Nevertheless, missing multiple appointments still provides a risk marker of all-cause mortality even after controlling for a variety of other factors. While some conditions, such as dementia or Alzheimer's disease, could also cause patients to forget appointments, these specific diagnoses only accounted for a small number of patients in our sample (n = 8927, 3.7%). In comparison, approximately 70% of patients with any combination of mental health multimorbidities suffered from depression, and almost half (49.2%) suffered from anxiety. Finally, there may be a proportion of patients who left Scotland and/or died during the follow-up period, which we are unable to account for.

Despite these limitations, we have established that a pattern of repeatedly missing appointments is a potentially valuable clinical marker for increased risk of premature mortality, particularly among those with mental health problems. It is unlikely that the relationship between missed appointments and mortality is directly causal in most cases, particularly among those without pre-existing physical health LTCs. One possible mechanism involves conditions associated with cognitive difficulties such as dementia, attention-deficit/hyperactivity disorder, or problem drug or alcohol use, each of which is associated with an increased risk of missing appointments and with increased mortality [14–20]. The latter two conditions are likely to underlie a substantial proportion of the premature deaths from external causes among patients with mental healthrelated LTCs who missed appointments frequently. Nevertheless, it remains possible that missed appointments among those with physical LTCs do contribute to the observed increased mortality [9].

Conclusions

The main clinical implication of these findings is that general practices, the acute sector and other NHS services that support patients should consider how best to facilitate engagement of patients with patterns of repeatedly missing appointments. Our previous work suggested an association between rates of non-attendance and an increasing time gap from appointment booking to appointment date [10]. Therefore, there is a case for conducting exploratory studies similar to small-scale research interventions performed in mental health services involving a system of on-the-day appointments [21] for selected patients.

Additional files

Additional file 1: Table S1. Categories of variables used in this paper and descriptions of the content of each variable. (DOCX 14 kb)

Additional file 2: Table S2. Secondary appointment status within 30 days of first appointment by patient attendance category. (DOCX 14 kb)

Additional file 3: Table S3. Missed appointment categories for patients with problem alcohol use; with problem psychoactive substance misuse; with other mental health conditions; with both problem alcohol and substance misuse; with both problem alcohol misuse and other mental health conditions; and with both problem psychoactive substance misuse and other mental health conditions. (DOCX 16 kb)

Acknowledgments

We thank all practices who participated in this study. The authors acknowledge funding from the Scottish Government Chief Scientist Office (CZH/4/41118). We acknowledge strategic support from Ellen Lynch (Health and Social Care Analytical Services, Scottish Government) and the general practice data expertise of Dave Kelly (Albasoft).

Funding

This study was supported by a Scottish Government Chief Scientist Office research grant (CZH/4/41118) with Safe Haven and data linkage costs supported in lieu by the DSLS at Scottish Government. These funding bodies had no role in the design of the study, nor in the collection, analysis and interpretation of data, nor in writing the manuscript.

Availability of data and materials

The data that support the findings of this study are available from NHS but restrictions apply to the availability of these data, which were used under license for the current study, and so are not publicly available. The coding used is available upon reasonable request.

Authors' contributions

The aim of this research was developed by AEW, PW and DE. Analysis was conducted by RM, DE & AM. All authors (DE, RM, PW, AM, AEW) contributed to the design and interpretation of analysis, and to the direction of the discussion. DE, RM and PW contributed to writing the manuscript; AEW and PW led on manuscript development. All authors (DE, RM, PW, AM, AEW) reviewed, edited, and commented on multiple versions of the manuscript. All authors read and approved the final manuscript.

Ethical approval

Letters of comfort were issued by the West of Scotland NHS Ethics Committee and the University of Glasgow College of Medical, Veterinary & Life Sciences Ethics Committee confirming that the full study did not need NHS ethics permission. Public Benefit and Privacy Panel approval was granted by NHS Information Services Scotland in December 2016. Data were aggregated where necessary to ensure individual patient privacy.

Consent for publication

No personal information was given so consent to publish was not applicable.

Competing interests

The authors declare that they have no competing interests.

Publisher's Note

Springer Nature remains neutral with regard to jurisdictional claims in published maps and institutional affiliations.

Author details

¹General Practice and Primary Care, School of Medicine, Dentistry and Nursing, MVLS, University of Glasgow, Glasgow G12 9LX, UK. ²Department of Psychology, Lancaster University, Lancaster, UK. ³Robertson Centre for Biostatistics, Institute of Health and Wellbeing, MVLS, University of Glasgow, Glasgow, UK. ⁴Centre for Rural Health, Institute of Applied Health Sciences, University of Aberdeen, Aberdeen, UK.

Received: 31 July 2018 Accepted: 10 December 2018 Published online: 11 January 2019

References

- Salisbury C, Mercer S, Fortin M. The ABC of Multimorbidity. Oxford: Wiley-Blackwell; 2014.
- van Oostrom SH, Gijsen R, Stirbu I, Korevaar JC, Schellevis FG, Picavet HSJ, et al. Time trends in prevalence of chronic diseases and multimorbidity not only due to aging: data from general practices and health surveys. PLoS One. 2016;11(8):e0160264.
- Pefoyo AJK, Bronskill SE, Gruneir A, Calzavara A, Thavorn K, Petrosyan Y, et al. The increasing burden and complexity of multimorbidity. BMC Public Health. 2015;15(1):415.

- Barnett K, Mercer SW, Norbury M, Watt G, Wyke S, Guthrie B. Epidemiology of multimorbidity and implications for health care, research, and medical education: a cross-sectional study. Lancet. 2012;380(9836):37–43.
- Lehnert T, Heider D, Leicht H, Heinrich S, Corrieri S, Luppa M, et al. Health care utilization and costs of elderly persons with multiple chronic conditions. Med Care Res Rev. 2011;68(4):387–420.
- Nunes BP, Flores TR, Mielke GI, Thume E, Facchini LA. Multimorbidity and mortality in older adults: a systematic review and meta-analysis. Arch Gerontol Geriatr. 2016;67:130–8. https://doi.org/10.1016/j.archger.2016.07. 008.
- Smith DJ, Court H, McLean G, Martin D, Langan Martin J, Guthrie B, et al. Depression and multimorbidity: a cross-sectional study of 1,751,841 patients in primary care. J Clin Psychiatry. 2014;75(11):1202–8; quiz 8. https://doi.org/ 10.4088/JCP.14m09147.
- Gallacher K, May CR, Montori VM, Mair FS. Understanding patients' experiences of treatment burden in chronic heart failure using normalization process theory. Ann Fam Med. 2011;9(3):235–43.
- Schectman JM, Schorling JB, Voss JD. Appointment adherence and disparities in outcomes among patients with diabetes. J Gen Int Med. 2008; 23(10):1685.
- Ellis DA, McQueenie R, McConnachie A, Wilson P, Williamson AE. Demographic and practice factors predicting repeated non-attendance in primary care: a national retrospective cohort analysis. Lancet Public Health. 2017;2(12):e551–e9.
- Williamson AE, Ellis DA, Wilson P, McQueenie R, McConnachie A. Understanding repeated non-attendance in health services: a pilot analysis of administrative data and full study protocol for a national retrospective cohort. BMJ Open. 2017;7(2):e014120.
- 12. Scotland ISDaNNS. Measuring Long-term Conditions in Scotland 2008. http://www.isdscotland.org/isd/5658.html. Accessed 26 Mar 2018.
- World Health Organization. International statistical classification of diseases and related health problems. Geneva: WHO; 2004.
- Dalsgaard S, Ostergaard SD, Leckman JF, Mortensen PB, Pedersen MG. Mortality in children, adolescents, and adults with attention deficit hyperactivity disorder: a nationwide cohort study. Lancet. 2015;385(9983): 2190–6. https://doi.org/10.1016/s0140-6736(14)61684-6.
- Soendergaard HM, Thomsen PH, Pedersen P, Pedersen E, Poulsen AE, Nielsen JM, et al. Treatment dropout and missed appointments among adults with attention-deficit/hyperactivity disorder: associations with patient- and disorder-related factors. J Clin Psychiatry. 2016;77(2):232–9. https://doi.org/10.4088/JCP.14m09270.
- Sordo L, Barrio G, Bravo MJ, Indave BI, Degenhardt L, Wiessing L, et al. Mortality risk during and after opioid substitution treatment: systematic review and meta-analysis of cohort studies. BMJ. 2017;357;j1550. https://doi. org/10.1136/bmj.j1550.
- Mackin RS, Areán PA. Cognitive and psychiatric predictors of medical treatment adherence among older adults in primary care clinics. Int J Geriatr Psychiatry. 2007;22(1):55–60.
- Mitchell AJ, Selmes T. A comparative survey of missed initial and follow-up appointments to psychiatric specialties in the United Kingdom. Psychiatr Serv. 2007;58(6):868–71.
- Rehm J, Sulkowska U, Mańczuk M, Boffetta P, Powles J, Popova S, et al. Alcohol accounts for a high proportion of premature mortality in central and eastern Europe. Int J Epidemiol. 2007;36(2):458–67.
- Agüero-Torres H, Fratiglioni L, Guo Z, Viitanen M, Winblad B. Mortality from dementia in advanced age: a 5-year follow-up study of incident dementia cases. J Clin Epidemiol. 1999;52(8):737–43.
- Williams ME, Latta J, Conversano P. Eliminating the wait for mental health services. J Behav Health Serv Res. 2008;35(1):107–14. https://doi.org/10.1007/ s11414-007-9091-1.